

# 22-23 Climate Survey for Parents/Guardians

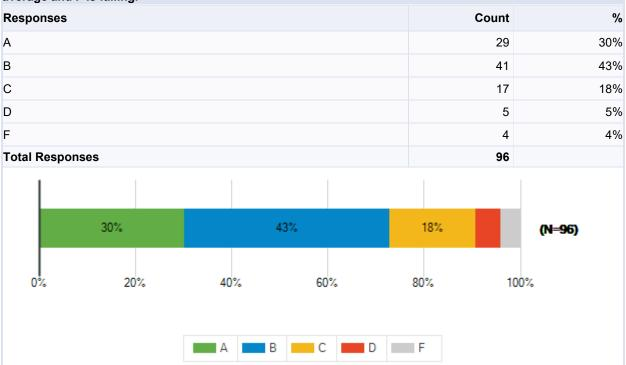
**Survey Results** 

### **Briscoe Junior High**

Lamar Consolidated ISD February 1 - 22, 2023



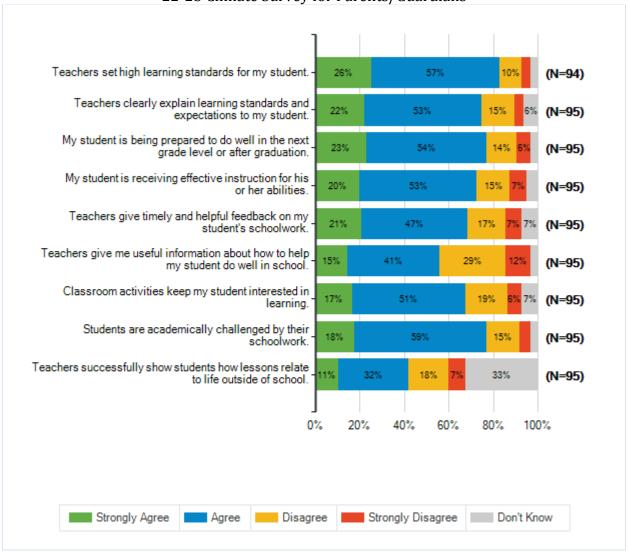
Students receive grades of A, B, C, D or F to report the quality of their work. What grade would you give the overall quality of the education at your student's school? On this scale, A represents outstanding, C is average and F is failing.



#### How strongly do you agree or disagree with each of the following statements?

Below are statements about the quality of education your student receives at this school. As you respond, please think about your experiences this school year.

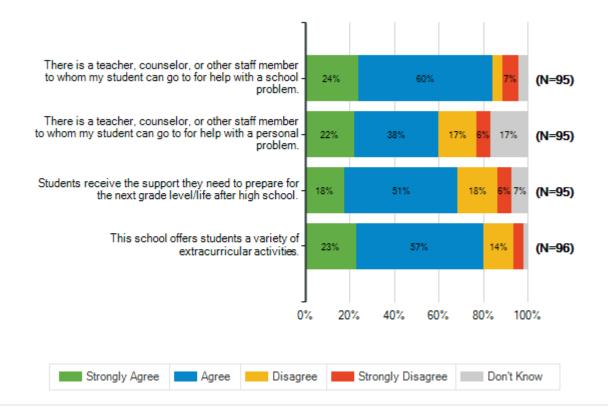
		Strongly Agree	Agree	Disagree	Strongly Disagree	Don't Know	Total Responses
	Teachers set high learning	24	54	9	4	3	
(a)	standards for my student.	26%	57%	10%	4%	3%	94
	Teachers clearly explain	21	50	14	4	6	
(b)	learning standards and expectations to my student.	22%	53%	15%	4%	6%	95
	My student is being prepared	22	51	13	6	3	
(c)	to do well in the next grade level or after graduation.	23%	54%	14%	6%	3%	95
	My student is receiving	19	50	14	7	5	
(d)	effective instruction for his or her abilities.	20%	53%	15%	7%	5%	95
	Teachers give timely and	20	45	16	7	7	
(e)	helpful feedback on my student's schoolwork.	21%	47%	17%	7%	7%	95
	Teachers give me useful	14	39	28	11	3	
(f)	information about how to help my student do well in school.	15%	41%	29%	12%	3%	95
	Classroom activities keep my	16	48	18	6	7	
(g)	Classroom activities keep my student interested in learning.	17%	51%	19%	6%	7%	95
	Students are academically	17	56	14	5	3	
(h)	challenged by their schoolwork.	18%	59%	15%	5%	3%	95
	Teachers successfully show	10	30	17	7	31	
(i)	students how lessons relate to life outside of school.	11%	32%	18%	7%	33%	95



#### How strongly do you agree or disagree with each of the following statements?

Below are statements about the support students receive at school. As you respond, please think about your experiences this school year.

		Strongly Agree	Agree	Disagree	Strongly Disagree	Don't Know	Total Responses
	There is a teacher, counselor, or other staff member to	23	57	4	7	4	
(a)	whom my student can go to for help with a school problem.	24%	60%	4%	7%	4%	95
	There is a teacher, counselor, or other staff member to	21	36	16	6	16	
(b)	whom my student can go to for help with a personal problem.	22%	38%	17%	6%	17%	95
	Students receive the support	17	48	17	6	7	
(c)	they need to prepare for the next grade level/life after high school.	18%	51%	18%	6%	7%	95
	This school offers students a	22	55	13	4	2	
(d)	d) variety of extracurricular activities.	23%	57%	14%	4%	2%	96



#### How strongly do you agree or disagree with each of the following statements? Below are statements about the support students receive at school. As you respond, please think about your experiences this school year. **Strongly** Strongly Total Agree Disagree **Don't Know** Disagree Responses **Agree** 16 40 22 5 12 My student receives support (a) that addresses his or her 95 17% 42% 23% 5% 13% individual needs. 22 7 44 11 11 (b) My student's teacher(s) is/are available when needed. 95 23% 12% 7% 12% 46% 7 My student is able to 26 49 10 2 (c) complete all of his/her assignments in a timely 94 2% 28% 52% 11% 7% manner. My student receives support that addresses his or her 42% 23% 13% (N=95)individual needs. My student's teacher(s) is/are available when needed. 23% 46% 12% (N=95)My student is able to complete all of his/her 28% 52% (N=94)assignments in a timely manner. 0% 20% 40% 60% 80% 100%

Strongly Disagree

Don't Know

Strongly Agree

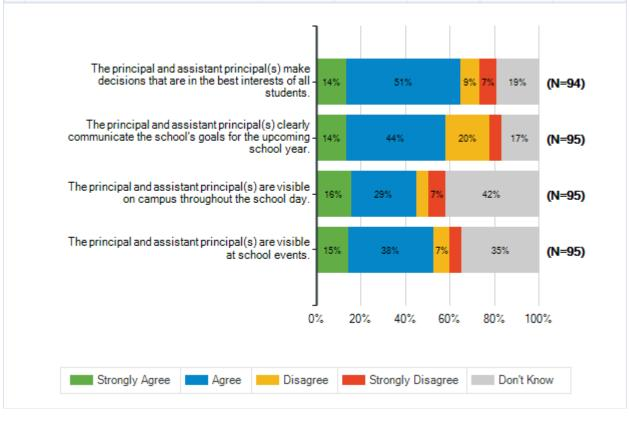
Agree

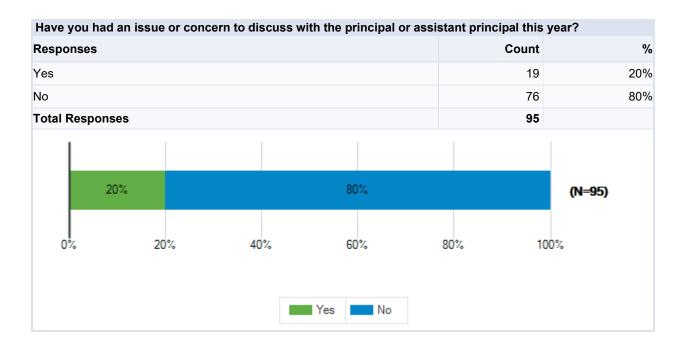
Disagree

#### How strongly do you agree or disagree with each of the following statements?

Below are statements related to the principal and assistant principals. As you respond, please think about your experiences this school year.

		Strongly Agree	Agree	Disagree	Strongly Disagree	Don't Know	Total Responses
	nrincinal(s) make decisions	13	48	8	7	18	
(a)	that are in the best interests of all students.	14%	51%	9%	7%	19%	94
4.	The principal and assistant principal(s) clearly	13	42	19	5	16	
(b)	communicate the school's goals for the upcoming school year.	14%	44%	20%	5%	17%	95
	The principal and assistant principal(s) are visible on	15	28	5	7	40	
(c)	campus throughout the school day.	16%	29%	5%	7%	42%	95
	The principal and assistant (d) principal(s) are visible at school events.	14	36	7	5	33	
(d)		15%	38%	7%	5%	35%	95



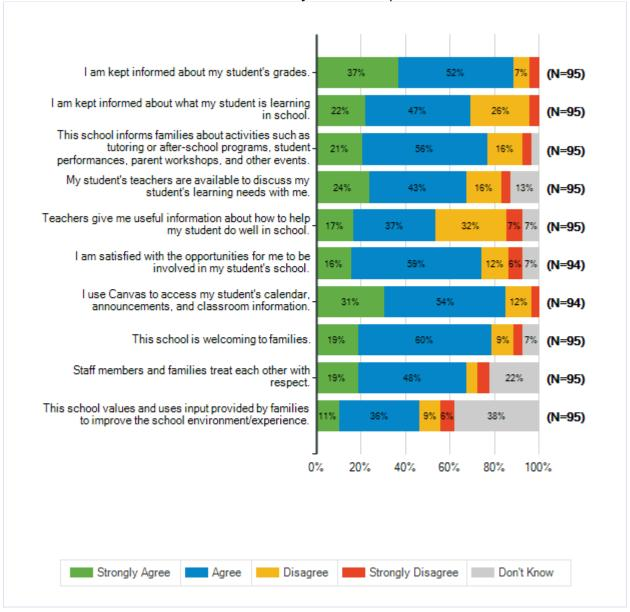


	=		o discuss wit	h a school ad			
		Strongly Agree	Agree	Disagree	Strongly Disagree	Don't Know	Total Responses
	ha ar aha waa ayailahla ta	4	9	2	4	0	
a)	he or she was available to talk to you.	21%	47%	11%	21%	0%	19
	he or she was courteous	7	4	3	4	1	
o)	and listened to your concerns.	37%	21%	16%	21%	5%	19
	he or she responded to	8	4	4	3	0	
c)	your concerns in a professional manner.	42%	21%	21%	16%	0%	19
		3	3	5	8	0	
d)	he or she resolved your concerns.	16%	16%	26%	42%	0%	19
	ha araba	aa awailahla t	o talk to vov	2497	470/	1197 2007	AL 103
			L				
	he or she wa			21%	47%	11% 21% (	(N=19)
	he or she wa			21%	47% 21% 16		(N=19) (N=19)
		teous and list	ened to your concerns.			% 21% (	-
	he or she was court he or she respon	ded to your coprofession	ened to your concerns.	37%	21% 16	% 21% ( 21% 16% (	N=19)
	he or she was court he or she respon	ded to your coprofession	ened to your concerns. oncerns in a onal manner.	37% 42%	21% 16	% 21% ( 21% 16% (	(N=19) (N=19)
	he or she was court he or she respon	ded to your coprofession	ened to your concerns. oncerns in a onal manner.	37% 42% 16% 16%	21% 16	% 21% ( 21% 16% (	(N=19) (N=19) (N=19)

#### How strongly do you agree or disagree with each of the following statements?

Below are statements about the relationship between you and your student's school. As you respond, please think about your experiences this school year.

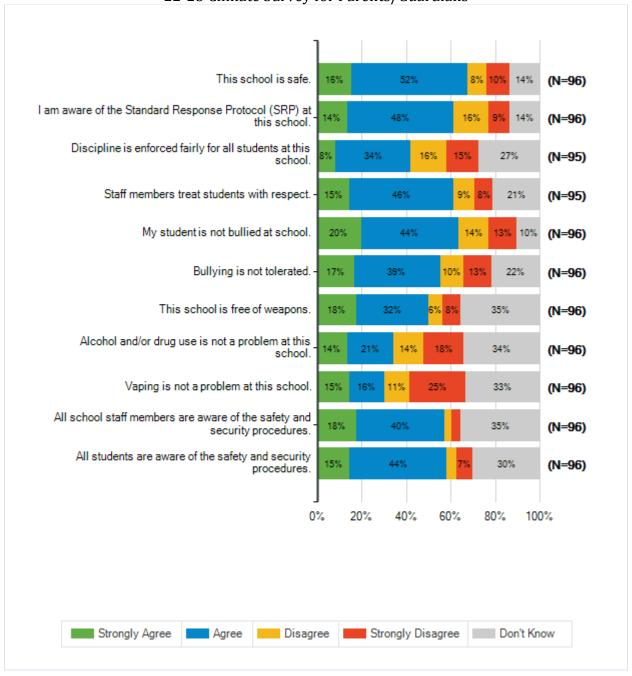
		Strongly Agree	Agree	Disagree	Strongly Disagree	Don't Know	Total Responses
	I am kept informed about my	35	49	7	4	0	
(a)	student's grades.	37%	52%	7%	4%	0%	95
	I am kept informed about	21	45	25	4	0	
(b)	what my student is learning in school.	22%	47%	26%	4%	0%	95
	This school informs families about activities such as tutoring or after-school	20	53	15	4	3	
(c)	programs, student performances, parent workshops, and other events.	21%	56%	16%	4%	3%	95
	My student's teachers are	23	41	15	4	12	
(d)	available to discuss my student's learning needs with me.	24%	43%	16%	4%	13%	95
	Teachers give me useful	16	35	30	7	7	
(e)	information about how to help my student do well in school.	17%	37%	32%	7%	7%	95
	I am satisfied with the	15	55	11	6	7	
(f)	opportunities for me to be involved in my student's school.	16%	59%	12%	6%	7%	94
	I use Canvas to access my student's calendar,	29	51	11	3	0	
(g)	announcements, and classroom information.	31%	54%	12%	3%	0%	94
	This ashael is welcoming to	18	57	9	4	7	
(h)	This school is welcoming to families.	19%	60%	9%	4%	7%	95
	Staff members and families	18	46	5	5	21	
(i)	treat each other with respect.	19%	48%	5%	5%	22%	95
	This school values and uses input provided by families to	10	34	9	6	36	
(j)	improve the school environment/experience.	11%	36%	9%	6%	38%	95



How strongly do you agree or disagree with each of the following statements?

Below are statements related to safety and behavior. As you respond, please think about your experiences this school year.

this	s school year.						
		Strongly Agree	Agree	Disagree	Strongly Disagree	Don't Know	Total Responses
		15	50	8	10	13	
(a)	This school is safe.	16%	52%	8%	10%	14%	96
	I am aware of the Standard	13	46	15	9	13	
(b)	Response Protocol (SRP) at this school.	14%	48%	16%	9%	14%	96
	Disciplina is suffered friely for	8	32	15	14	26	
(c)	Discipline is enforced fairly for all students at this school.	8%	34%	16%	15%	27%	95
	Staff members treat students	14	44	9	8	20	
(d)	Staff members treat students with respect.	15%	46%	9%	8%	21%	95
	My student is not bullied at	19	42	13	12	10	
(e)	My student is not bullied at school.	20%	44%	14%	13%	10%	96
		16	37	10	12	21	
(f)	Bullying is not tolerated.	17%	39%	10%	13%	22%	96
	This school is free of	17	31	6	8	34	
(g)	weapons.	18%	32%	6%	8%	35%	96
	Alcohol and/or drug use is not	13	20	13	17	33	
(h)	a problem at this school.	14%	21%	14%	18%	34%	96
	Vaping is not a problem at	14	15	11	24	32	
(i)	this school.	15%	16%	11%	25%	33%	96
	All school staff members are	17	38	3	4	34	
(j)	aware of the safety and security procedures.	18%	40%	3%	4%	35%	96
	All students are aware of the	14	42	4	7	29	
(k)	safety and security procedures.	15%	44%	4%	7%	30%	96

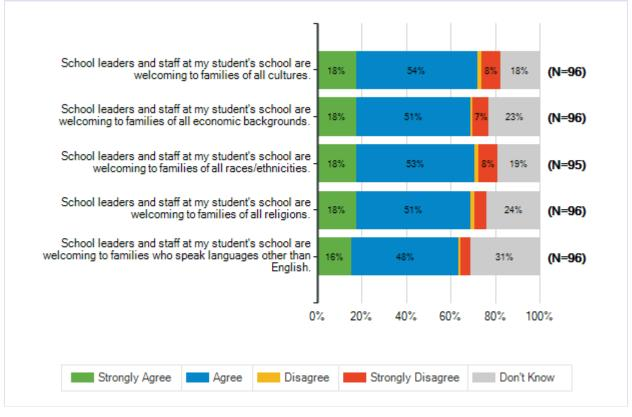


#### How strongly do you agree or disagree with each of the following statements? Below are statements related to how the school is managed. As you respond, please think about your experiences this school year. **Strongly** Strongly Total Agree Disagree **Don't Know** Disagree Responses **Agree** 25 2 6 8 54 (a) My student's school is clean. 95 26% 57% 2% 6% 8% 7 18 56 10 4 (b) My student has the resources needed for classes. 95 19% 11% 4% 7% 59% My student's school is well-26 60 6 3 maintained, with working air (c) conditioning and heat, 96 27% 1% 6% 3% 63% adequate lighting, and wellkept grounds. My student's school is clean. -26% 57% (N=95)My student has the resources needed for classes. -(N=95)My student's school is well-maintained, with working air conditioning and heat, adequate lighting, and-27% 63% (N=96)well-kept grounds. 0% 20% 40% 60% 80% 100% Strongly Disagree Strongly Agree Agree Disagree Don't Know

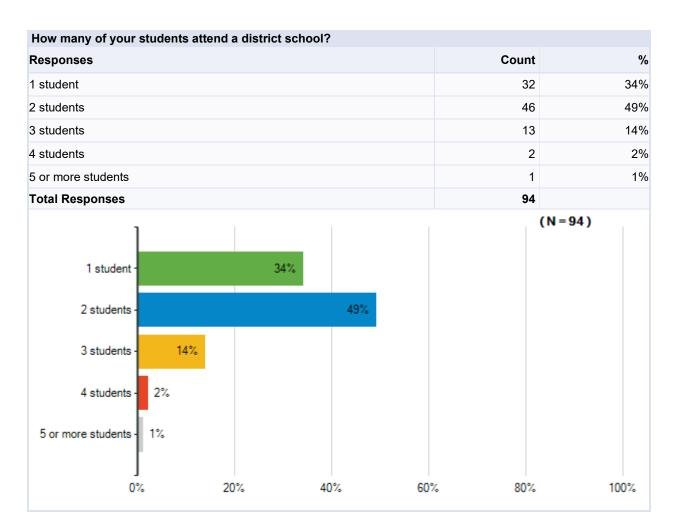
Culture and ClimateThinking about Briscoe Junior High , how strongly do you agree or disagree with each of the following statements?

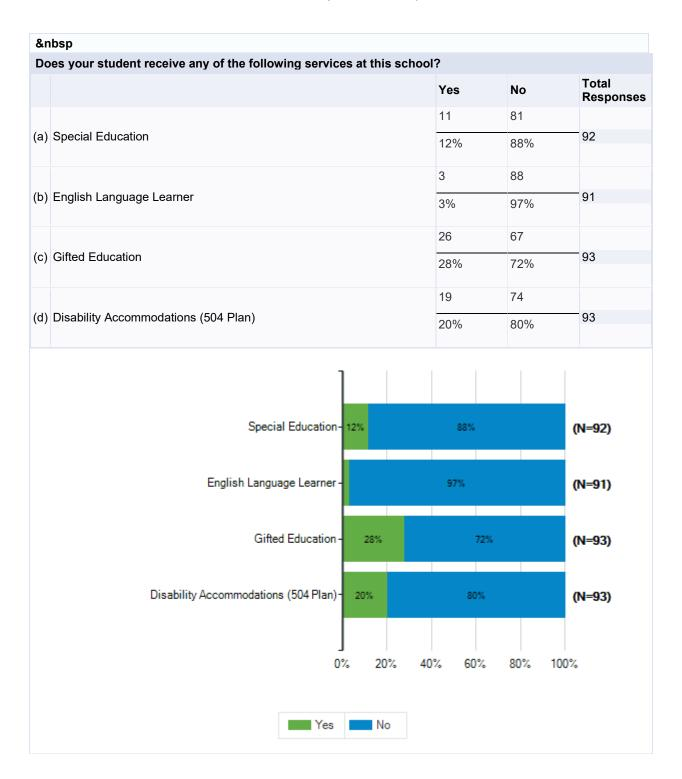
Culture and ClimateThinking about Briscoe Junior High , how strongly do you agree or disagree with each of the following statements?

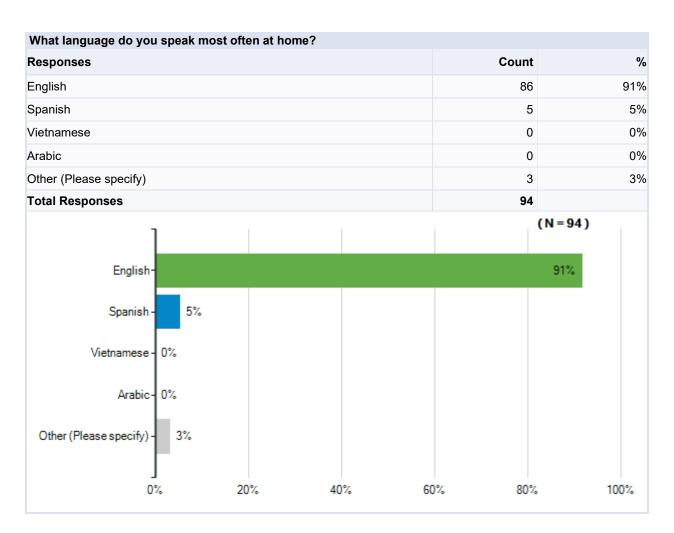
		Strongly Agree	Agree	Disagree	Strongly Disagree	Don't Know	Total Responses
	School leaders and staff at my student's school are	17	52	2	8	17	
(a)	welcoming to families of all cultures.	18%	54%	2%	8%	18%	96
	School leaders and staff at	17	49	1	7	22	
(b)	my student's school are welcoming to families of all economic backgrounds.	18%	51%	1%	7%	23%	96
	School leaders and staff at my student's school are	17	50	2	8	18	
(c)	welcoming to families of all races/ethnicities.	18%	53%	2%	8%	19%	95
	School leaders and staff at my student's school are	17	49	2	5	23	
(d)	welcoming to families of all religions.	18%	51%	2%	5%	24%	96
	School leaders and staff at my student's school are e) welcoming to families who speak languages other than English.	15	46	1	4	30	
(e)		16%	48%	1%	4%	31%	96



Responses			Count	%
Pre-Kindergarten			0	0%
Kindergarten			0	0%
Grade 1			0	0%
Grade 2			0	0%
Grade 3			0	0%
Grade 4			0	0%
Grade 5			0	0%
Grade 6			1	1%
Grade 7			41	44%
Grade 8			51	54%
Grade 9			0	0%
Grade 10			0	0%
Grade 11			0	0%
Grade 12			1	1%
Total Responses			94	170
Total Noopollood			(N=	04)
Pre-Kindergarten - 0% Kindergarten - 0% Grade 1 - 0% Grade 2 - 0% Grade 3 - 0% Grade 4 - 0% Grade 5 - 0% Grade 6 - 1% Grade 7 - Grade 8 - 0% Grade 10 - 0% Grade 11 - 0%	44%	<del>1%</del>		
Grade 12-11%				
_				







Deenenee			^	a.unt	0/
Responses			C	ount	%
Mail				15	16%
Email				91	95%
Telephone				49	51%
Website				16	17%
Notices brought home by student				22	23%
In-person meetings				27	28%
Other (Please specify)				3	3%
Total Unique Responses				96	
Total Responses				223	
Mail - Email -	16%			95°	%.
Telephone -		51%			
Website-	17%				
Notices brought home by student-	23%				
In-person meetings -	28%				
Other (Please specify)	%				
0%	20%	40%	60%	80%	100%

**Note:** Multiple answers per participant possible. Percentages added may exceed 100 since a participant may select more than one answer for this question.

Responses			Co	unt	%
Email				90	94%
District All-Call system (Skylert)				0	0%
District website				2	2%
Facebook				1	1%
Twitter				0	0%
Notice brought home by student				1	1%
From another parent				2	2%
From a District employee				0	0%
Local news media (TV, radio, newspaper, website	)			0	0%
Other (Please specify)				0	0%
Total Responses				96	
	1	1	1	( N = 9	6)
Email	-				94%
District All-Call system (Skylert)	- 0%				
District website	2%				
Facebook	1%				
Twitter	0%				
Notice brought home by student	1%				
From another parent	- 2%				
From a District employee	-0%				
Local news media (TV, radio, newspaper, website)	- 0%				
	I				
Other (Please specify)	10%				